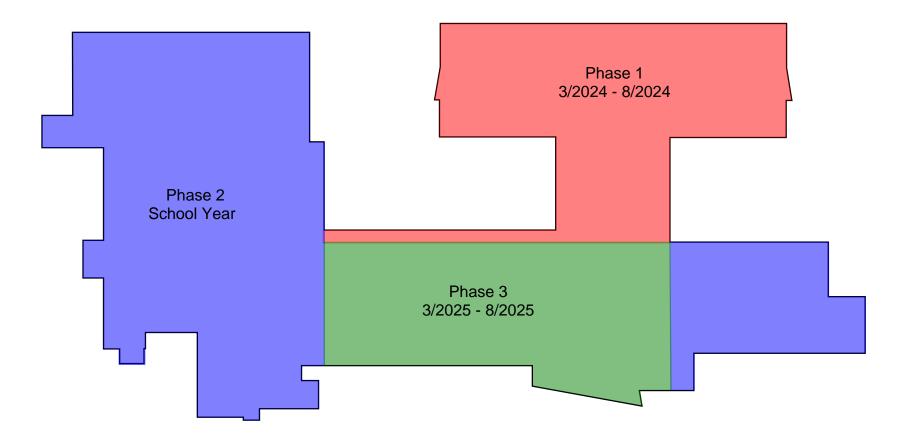


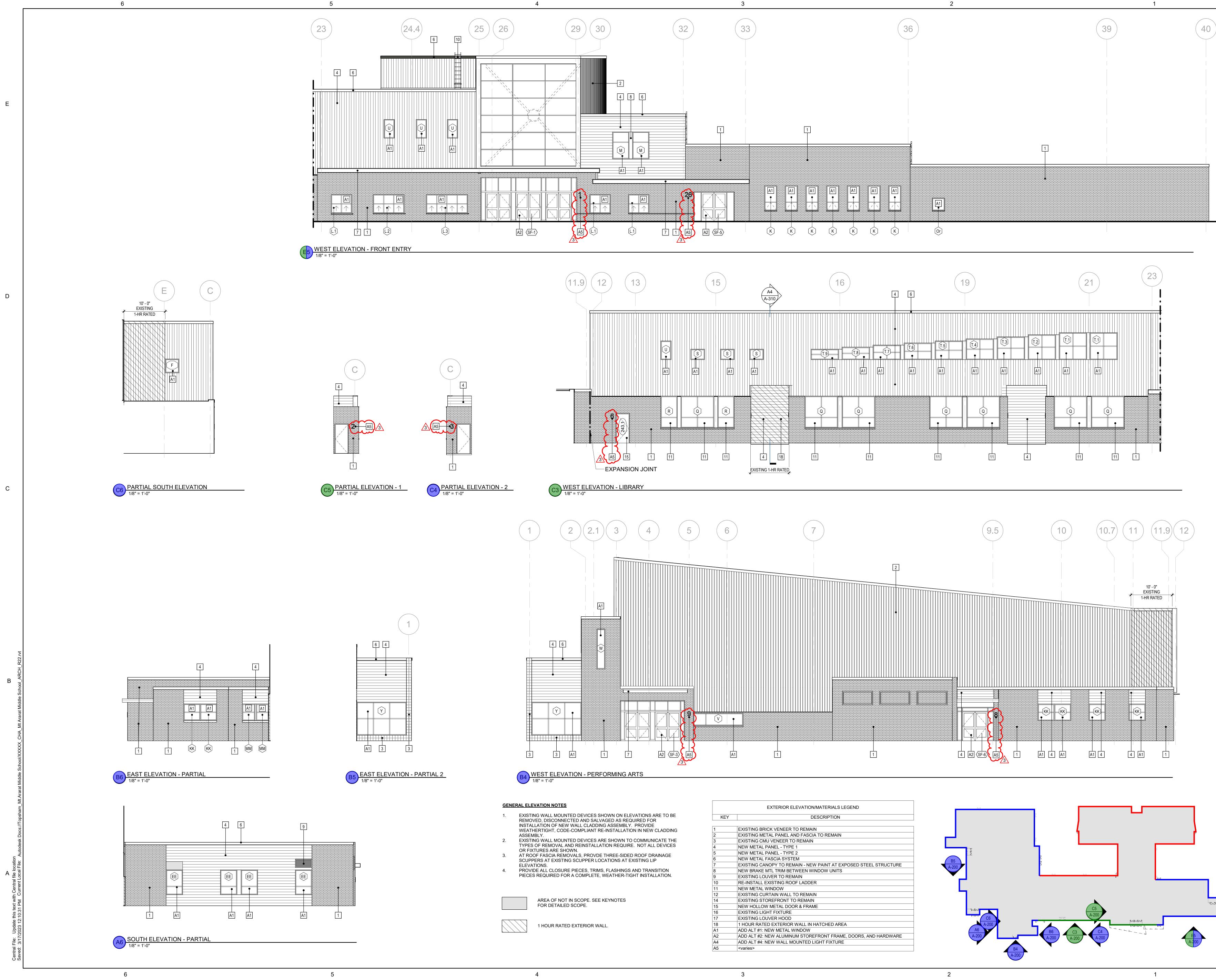
# Mt. Ararat Middle School Construction Schedule Narrative

For this project, we have divided the work up into 3 separate phases.

- Phase 1 will be focused on the North/Northwest sections of the school shown on Exterior Elevations A202. We would like to propose starting demolition in March of 2024. This would involve removing the existing siding from these sections to allow for Standard Waterproofing to install their air barrier. As soon as school gets out, we would begin removing the existing windows and install new blocking to allow for the new windows to be installed. The air barrier will then be wrapped over the window flanges to make it a continuous barrier. The new windows and metal siding will be installed throughout the summer months.
- Phase 2 will focus of the East and West ends of the school as shown on the attached Phasing Diagram. We plan to focus on removing windows from the masonry openings and installing new windows in these areas over school breaks, as there are no interface requirements between other subcontractors. We plan to do this work over April Breaks, but are open to working over November, December, and February Breaks as well, weather dependent. The remaining work will happen throughout the summer months in conjunction with Phase 1 work.
- Phase 3 will focus on the main entrance of the building and the floors above it on the South end of the school. Similar to Phase 1, we would like for some of the demolition and waterproofing to begin in March of 2025 in preparation for work to happen once school gets out. We will hold off on doing any work to the main entrance until the students and faculty are no longer utilizing this space. The store front opening and remaining window and siding work will happen in the summer of 2025.

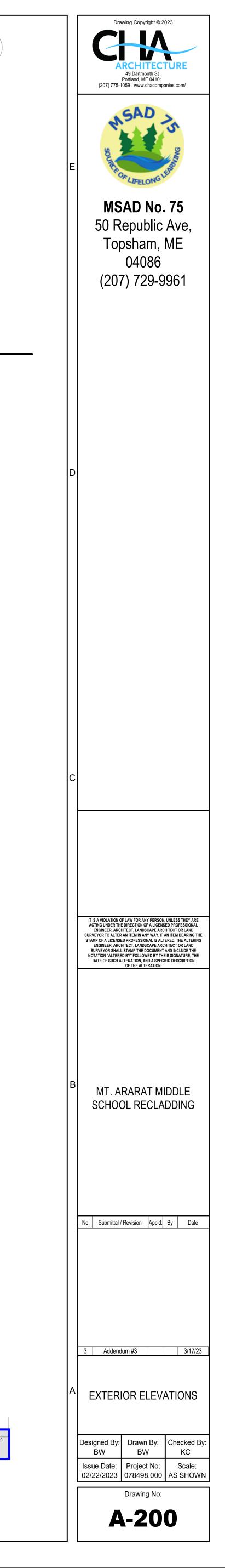
Please note, that if the school would allow for us to get into some spaces throughout the school year, we believe that it could alleviate our concerns with meeting the project deadline due to the unforeseen issues we ran into with product lead times. We lost roughly 5-6 months of the original schedule due to the procurement issues, and we are looking to gain time back in anyway possible if the school allows. Thank you.

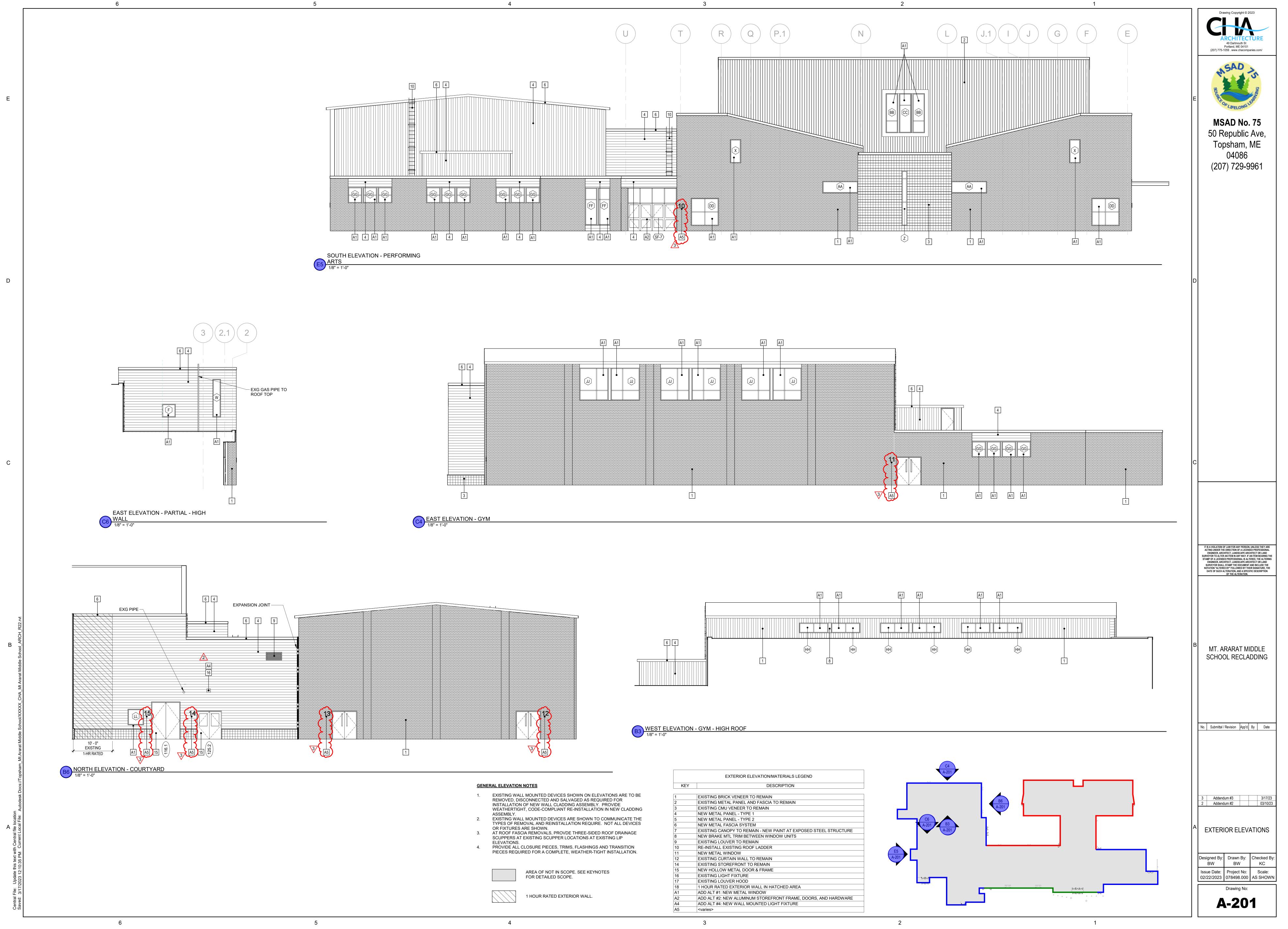




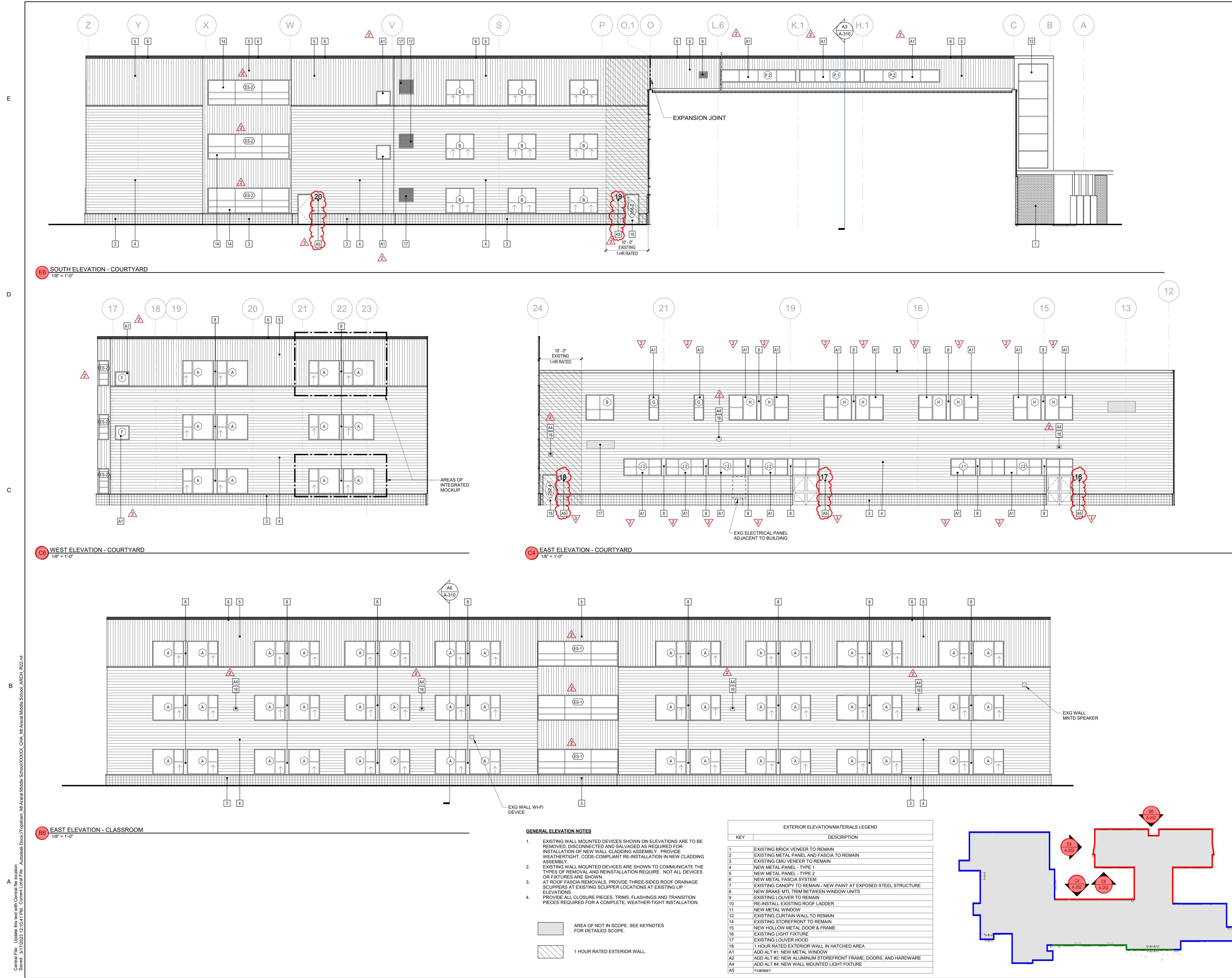
	EXTERIOR ELEV
KEY	
	EXISTING BRICK VENEER TO
	EXISTING METAL PANEL AND
	EXISTING CMU VENEER TO R
	NEW METAL PANEL - TYPE 1
	NEW METAL PANEL - TYPE 2
	NEW METAL FASCIA SYSTEM
	EXISTING CANOPY TO REMAI
	NEW BRAKE MTL TRIM BETW
	EXISTING LOUVER TO REMAI
0	RE-INSTALL EXISTING ROOF
1	NEW METAL WINDOW
2	EXISTING CURTAIN WALL TO
4	EXISTING STOREFRONT TO F
5	NEW HOLLOW METAL DOOR
6	EXISTING LIGHT FIXTURE
7	EXISTING LOUVER HOOD
8	1 HOUR RATED EXTERIOR W
1	ADD ALT #1: NEW METAL WIN
2	ADD ALT #2: NEW ALUMINUM
2 4	ADD ALT #4: NEW WALL MOU
5	<varies></varies>

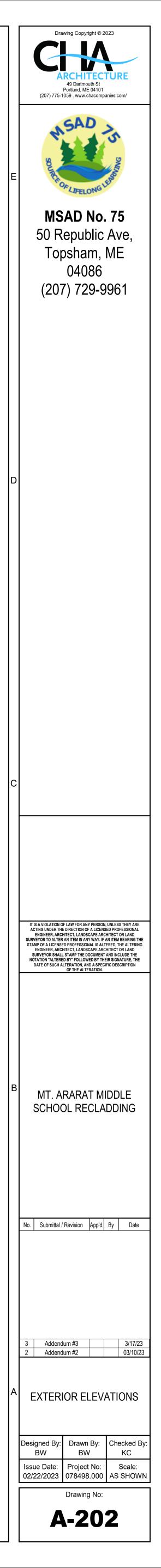
ATION/MATERIALS LEGEND					
DESCRIPTION					
REMAIN					
FASCIA TO REMAIN					
EMAIN					
I - NEW PAINT AT EXPOSED STEEL STRUCTURE					
EN WINDOW UNITS					
l					
ADDER					
REMAIN					
EMAIN					
FRAME					
LL IN HATCHED AREA					
WOC					
STOREFRONT FRAME, DOORS, AND HARDWARE					
ITED LIGHT FIXTURE					





EXTERIOR ELEV						
KEY						
1	EXISTING BRICK VENEER TO R					
2	EXISTING METAL PANEL AND F					
3	EXISTING CMU VENEER TO RE					
4	NEW METAL PANEL - TYPE 1					
5	NEW METAL PANEL - TYPE 2					
6	NEW METAL FASCIA SYSTEM					
7	EXISTING CANOPY TO REMAIN					
8	NEW BRAKE MTL TRIM BETWEI					
9	EXISTING LOUVER TO REMAIN					
10	RE-INSTALL EXISTING ROOF LA					
11	NEW METAL WINDOW					
12	EXISTING CURTAIN WALL TO R					
14	EXISTING STOREFRONT TO RE					
15	NEW HOLLOW METAL DOOR &					
16	EXISTING LIGHT FIXTURE					
17	EXISTING LOUVER HOOD					
18	<b>1 HOUR RATED EXTERIOR WAI</b>					
A1	ADD ALT #1: NEW METAL WIND					
A2	ADD ALT #2: NEW ALUMINUM S					
Δ4	ADD ALT #4. NEW WALL MOUN					







ATION/MATERIALS LEGEND				C3	
DESCRIPTION	M			A-203	
	1	Z			
REMAIN					
FASCIA TO REMAIN			L		
EMAIN	<b>_</b>		e e		ľ
		Z			
	l È				$\frown$
N - NEW PAINT AT EXPOSED STEEL STRUCTURE		Z		C2	B3
EEN WINDOW UNITS		Z		A-203	A-203
N					$\checkmark$
ADDER		M	M S	<b>K</b> hd	
				<b>9</b> V	
REMAIN					
EMAIN					
& FRAME					
					•
ALL IN HATCHED AREA			F. 55		
DOW					
STOREFRONT FRAME, DOORS, AND HARDWARE			° ° ° (		
NTED LIGHT FIXTURE				0	

